

Client Readiness Training

Non Delegated Document Submission & Reporting

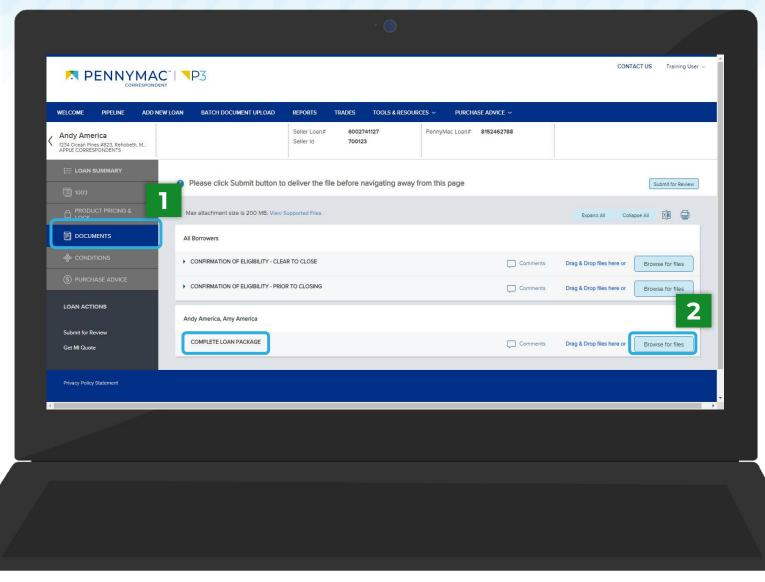




Once the eligibility review is done, the loan package can be submitted after uploading documentation

- 1 Go to the **Documents** section of the loan.
- 2 Upload documents to the *Complete Loan Package* folder using the **Drag & Drop files** option or **Browse for files** for selecting files saved in the computer.

Zip files are not supported in P3.





3

Once the upload is completed, the uploaded document appears as **Completed** in the screen.

A message asking you to submit the file for review appears at the top of the screen.

3 Click the Submit for Review button.

	Max attachment size is 200 MB. View Supported Files.			Expand All Coll	apse All 🕼 3
	All Borrowers				
loconditions	CONFIRMATION OF ELIGIBILITY - CLEAR TO CLOSE		Comments	Drag & Drop files here or	Browse for files
(\$) PURCHASE ADVICE	CONFIRMATION OF ELIGIBILITY - PRIOR TO CLOSING		Comments	Drag & Drop files here or	Browse for files
LOAN ACTIONS Submit for Review	Andy America, Amy America				
Get MI Guote	20-12-ennounceme X 385.07 KB 100 % Completed	Close and Refresh	Comments	Drag & Drop files here or	Browse for files
	20-12-announcement-03-23-2020.pdf	394 KB 02/15/2022 3:29 PM Training User			Ŧ

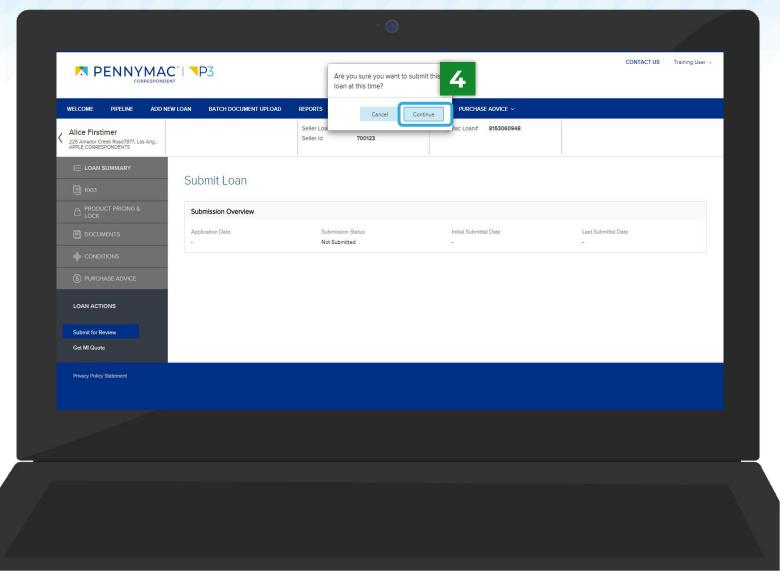


4

A submission confirmation window will pop up for the loan. Click **Continue** to confirm the loan submission.

i

After following these steps, the loan is in the queue for PennyMac to review and all the editing options will be disabled.





5

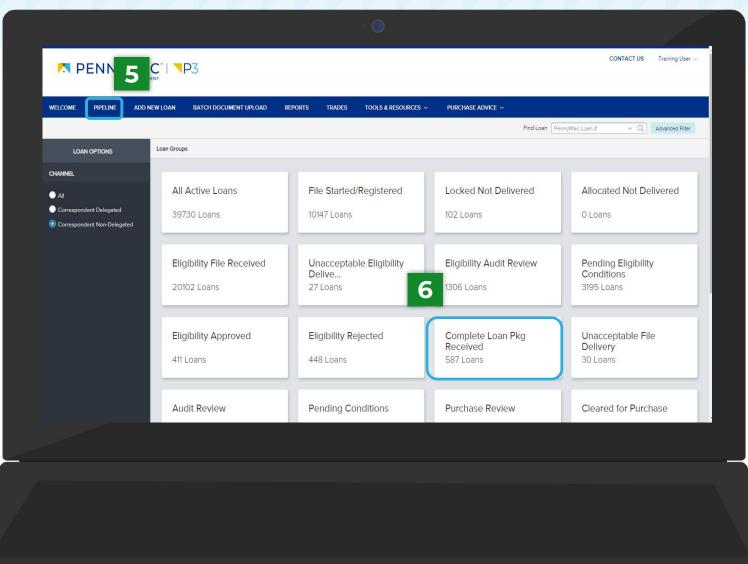
The loan should now be located in the Complete Loan Package Received tile in the Pipeline screen. Follow the next steps to check this:

5 Go to the **Pipeline** tab.

6 Click the Complete Loan Package Received tile.

í

If the complete loan package is not submitted, it will stay in the Lock Not Delivered tile for Best Effort loans or the Allocated Not Delivered tile for Mandatory loans.





7 Find the loan in the pipeline list.

The search bar in the top header can be used to search loans by their loan number.

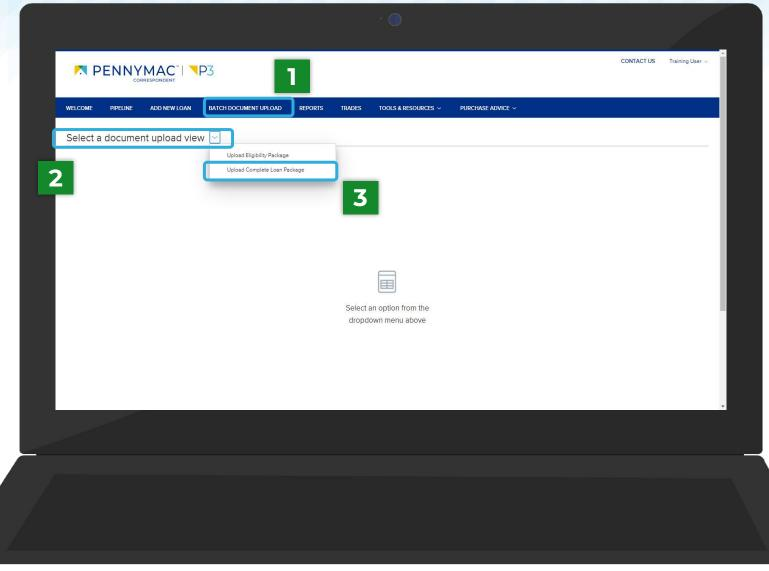
VELCOME PIPELIN	E ADD NEW LOAN	BATCH DOCUMENT UPLOAD	REPORTS TRA	DES TOOLS & R	esources ~ Purch	ASE ADVICE 🗸			
	Loan Group	Complete Loan Pkg Rec 🗸				Find Loan PennyM	ac Loan #	✓ Q Advanced Filter	
LOAN OPTIONS	PennyMac I	Loan # Seller Loan #	Borrower Last Name	Property State	Current Status	Loan Type	Loan Amount	Note Rate	Loan Program
HANNEL	8152581661	6002740916	America	MD	Complete Loan Package File Delivery	FarmersHomeAdminis tration	200,000.00	0.000	
All Correspondent Delega	8153048796	5	AutomationTest	CA	Complete Loan Package File Delivery	Conventional	50,000.00	0.000	HomePossible
Correspondent Non-Delega	alega 53010959	i i i i i i i i i i i i i i i i i i i	AutomationTest	CA	Complete Loan Package File Delivery	Conventional	50,000.00	0.000	HomePossible
	8153048622	2	AutomationTest	CA	Complete Loan Package File Delivery	Conventional	50,000.00	0.000	HomePossible
	8153011164		AutomationTest	CA	In Review	Conventional	50,000.00	0.000	HomePossible
	8153015606		AutomationTest	CA	Complete Loan Package File Delivery	Conventional	50,000.00	0.000	HomePossible
	8153048679	9	AutomationTest	CA	Complete Loan Package File Delivery	Conventional	50,000.00	0.000	HomePossible
	8153015679		AutomationTest	CA	Complete Loan Package File Delivery	Conventional	50,000.00	0.000	HomePossible
	<					1			3 4 20



(i)

Let's review another way to perform the Complete Loan Package upload process:

- 1 Go to the **Batch** Document Upload tab.
- 2 Click the Select a document upload view drop-down menu.
- 3 Select the Upload Complete Loan Package option.



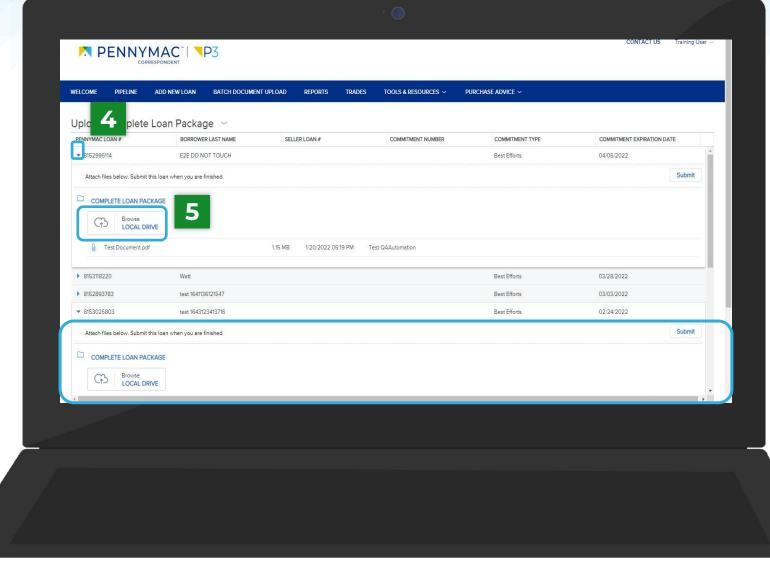


- 4 Click on the arrow at the left of the loan line.
- 5 Click the Browse Local Drive button in the Complete Loan Package folder and select a file from the computer.
- i

The Drag and Drop option is also available to upload documents. The file will appear with a green checkbox when completed.



Multiple loan packages can be completed repeating these steps for different loans.





6 Click the Submit button for each loan uploaded to.

With this last step uploading the loan package is complete!

ELCOME PIPELINE	n an	MENT UPLOAD RE	EPORTS TRADES	TOOLS & RESOURCES ~	PURCHASE ADVICE ~	
Jpload Complete	Loan Package V	SELLER LO	AN #	COMMITMENT NUMBER	COMMITMENT TYPE	COMMITMENT EXPIRATION DATE
▼ 8152995114	E2E DO NOT TOUCH				Best Efforts	04/05/2022
Attach files below. Submit th	is loan when you are finished.					Submit
COMPLETE LOAN PACH		1.15 MB 1/	20/2022 05:19 PM T	est QAAutomation		
8153118220	Watt				Best Efforts	03/28/2022
8152893783	test 1641136121547				Best Efforts	03/03/2022
▼ 8153025803	test 1643123413716				Best Efforts	02/24/2022
Attach files below. Submit th COMPLETE LOAN PACE Browse LOCAL DRP						Submit



THANK YOU!

